





Welcome to Hyundai. Welcome to Candoism.

Innovation is at the heart of what we do. We call it 'Candoism' and it keeps us focused on the future. Since launching our industry-leading 5 year unlimited mileage warranty, we've become one of the world's fastest growing car companies.

In 2016 we launched IONIQ – the only car available in Hybrid, Electric and Plug-in Hybrid options. 2017 saw us premiere the i30 N, an exciting dive into the world of high quality performance vehicles. In 2018 we introduced the KONA electric, the first fully-electric subcompact SUV in the European market. 2019 will see the launch of NEXO, our latest innovation in the mass production of zero-emission Hydrogen Fuel Cell vehicles. We've also revolutionised the buying experience with Click to Buy – our clever website which allows you to buy your next Hyundai from the comfort of your sofa. We're proud of what we've achieved in a short space of time.

So what happens next? The answer is inspired by you, our customers, because our next innovation will happen with you in mind. For us 'done' will never be 'done' – we're always excited to start again. Welcome to Candoism. Welcome to Hyundai.



Timeless design, advanced connectivity and comprehensive safety technologies. The i30 range delivers on every level.



Car shown i30 Hatchback Premium SE in Stellar Blue metallic paint. Not to UK specification i30 Hatchback Premium and Premium SE will include body coloured door handles from April 2019.



Elegant style inspired by fluidic design.

Whichever model you select, the i30's confidence shines through every detail. Precise, sculpted surfaces and expressive touches create an air of sleek sophistication.



With a bold silhouette and intricate design details, the i30 range proudly showcases our fluidic design philosophy. From S to N Line, whichever specification you choose, you'll stand out from the crowd. Admire the new cascading grille on all models. Inspired by the idea of flowing molten steel, it creates an eye-catching impression of both strength and movement. On the N Line, you'll also enjoy a stylish N front and rear bumper, along with a new twin muffler at the rear, and distinctive N Line badging. Striking new full LED headlamps and LED daytime running lights complete the i30's elegant appeal.



Style meets sport with the i30 N Line. Enjoy an exhilarating drive featuring bespoke characteristics, including enlarged front brakes and performance tyres. With sporty exterior details and unique interior touches, its fine-tuned driving dynamics will take your experience to another level.





N Line badge.



Sporty interior: Drive in luxury with N Line sport seats. They arrive with power lumbar Dual Zone Climate Control: Dual zone climate control means you'll drive in comfort, and support, extendable cushions and N Line logo - available in faux suede and leather there's plenty to keep you entertained along the way thanks to 8" touchscreen display combination, or full cloth. Its sporty character is further enhanced by its black roofliner and audio with Apple CarPlay™ and Android Auto™. N branded accents throughout.

Car shown i30 N Line + in Engine Red solid paint. Not to UK specification. From March 2019 i30 N Line and N Line + offers Black Beltline (Window Surround) as standard. i30 N Line and N Line + will include body coloured door handles from March 2019.





Exterior: Eye-catching features include striking front and rear bumpers, a dual exhaust Keyless Entry with Smart Key: As well as looking the part, the N Line makes your life easier and stylish 18" alloy wheels. These impressive touches are rounded off with its signature thanks to clever technologies such as keyless entry with smart key - perfect for saving time in the mornings.

Agile handling for a dynamic drive.

Power combines with responsiveness to elevate performance. Whether you're exploring the city or heading further afield, you're set for a distinctive driving experience.



From S to SE and Premium to N Line, the i30 range is designed with turbocharged petrol engines to highlight its performance. At the top end is the 1.4 T-GDi, delivering 140PS. There's also a new 1.0 T-GDi with 120PS and a 1.6 CRDi diesel engine, available with a 115PS power output. While each i30 model boasts impressive capabilities, the N Line spec takes it to another level with fine-tuned sporty performance so you can add an extra twist to each journey. With a 7-speed Dual Clutch Transmission, sharper steering and agile handling on all models, you'll enjoy an exhilarating drive on every occasion.





Stay connected with smart technologies.

Integrated connectivity makes your i30 a home away from home. With advanced innovations at your fingertips, it's never been easier to keep in touch with your friends and family.



Enjoy seamless access to the navigation and infotainment systems via the floating 8" touchscreen. LIVE Services, Apple CarPlay[™] and Android Auto[™] functionality arrive as standard on the i30 SE Nav upwards and will keep you in touch, informed and entertained throughout every journey. It's all presented in an elegant style that's simple to navigate, creating a driving experience that puts you at its heart.

Calm sophistication for ultimate comfort.

From the S model to the N Line, the i30's clever use of space creates an atmosphere of relaxation. Stylish features and minimalist design help to highlight its high-quality interior.



The intelligent layout of the cabin enhances the feeling of elegance, quality and space. As you'd expect, it's among the roomiest in its class. The large panoramic sunroof adds to this impression – allowing plenty of light to enter the interior. You'll also enjoy small touches like the button-operated electric parking brake. This frees up space between the front seats which are both available with heating. Bespoke details like the black headliner and cloth seats on the N Line help to give it a distinct feel. Whichever model you choose, you'll enjoy luxurious comfort on every trip.







Driver Attention Alert (DAA): It monitors driving patterns in order to detect fatigued driving and prevent potential accidents. DAA analyses various vehicle behaviours, such as steering angle, steering torque, the vehicle's position in the lane and driving time. Autonomous Emergency Braking (AEB): This system works with the Front Collision Warning System (FCWS) to actively support a your natural braking in a hazardous situation. If the risk of a collision is detected, it initially gives a visual and acoustic warning to the driver, before automatically applying the brakes.



Blind Spot Detector (BSD): A radar system in the rear of the car keeps you aware of vehicles that are following and potentially passing, informing you with an illuminated graphic in the wing mirror. If you activate the indicators and a hazard is still there, an audible signal also sounds.


Car shown i30 Hatchback Premium SE in Stellar Blue metallic paint. Not to UK specification. i30 Hatchback Premium and Premium SE will include body coloured door handles from April 2019.

Lightweight design to keep you going further.

From concept to build, the i30 was designed with efficiency in mind. Lightweight materials have been engineered to help it save weight - so you can save at the pumps.



The structure of the i30 was created using weight-saving Advanced High Strength Steel (AHSS). Its impressive level of innovation doesn't stop there - thanks to turbocharged engines, which have been ingeniously engineered not only for enhanced throttle response and low-end torque, but also for lightness. Compared with its predecessor, it saves 28kg in body weight - allowing you to go further between fuel stops.



EFFICIENCY



Car shown i30 N Line + in Engine Red solid paint. Not to UK specification. From March 2019 i30 N Line and N Line + offers Black Beltline (Window Surround) as standard. i30 N Line & N Line + will include body coloured door handles from March 2019.

- Y



$S\,$ offers the following key features as standard:

- 15" Alloy Wheels
- Automatic Headlights with Dusk Sensor
- Autonomous Emergency Braking (AEB)
- Bluetooth[®] Connectivity
- Cruise Control with Speed Limiter
- Door Mirrors Electric Adjustment and Heated
- Electric Windows Front and Rear
- Emergency Stop Signal (ESS)
- Headlights Smart Beam

- Hill-start Assist Control (HAC)
- Lane Departure Warning (LDW) System with Lane Keep Assist (LKA)
- Radio Digital DAB
- Rear Seats Split Folding (60/40)
- Rear Spoiler with Integrated LED Brake Light
- Seat Trim Cloth
- Shark Fin Antenna
- Tyre Pressure Monitoring System (TPMS)
- Tyre Repair Kit

- Electric Windows Front and Rear with Anti-trap Mechanism and One Touch Control (Driver Window)



SE offers the following key features over S:

- 8" Touchscreen Centre Console Display Audio with Smart
- Device Integration and DAB Radio
- 16" Alloy Wheels Integration and DAB Radio
- Automatic Dimming Rear View Mirror
- Bluetooth[®] Connectivity with Voice Recognition
- Door Mirrors Electric Folding
- Driver's Seat Lumbar Support Electric

- Fog Lights Front and Rear
- Front Passenger's Seat Height Adjustment Manual
- Parking Sensors Rear
- Parking System Rear Camera and Guidance System
- Ski Through
- Spare Wheel Emergency Space Saver (Steel)
- Window Surround Chrome Finish



N Line offers the following key features:

- 8" Touchscreen Centre Console Display Audio with Smart Device Integration and DAB Radio
- 18" Alloy Wheels
- Cruise Control with Speed Limiter
- Emergency Stop Signal (ESS)
- Headlights Smart High Beam
- Hill-start Assist Control (HAC)
- Lane Departure Warning (LDW) System with Lane Keep Assist (LKA)

- N Line Branded Gear Stick and Leather Wrapped Steering Wheel
- Parking Sensors Rear
- Parking System Rear Camera and Guidance System
- Phone Connection Android Auto[™]/Apply CarPlay[™]
- Shark Fin Antenna
- Smart Key Keyless Entry with Start/Stop Button
- Tyre Pressure Monitoring System (TPMS)

- Air Conditioning Climate Control (Dual Zone)



N Line + offers the following key features over N Line:

- Automatic Windscreen Wipers with Rain Sensor
- Driver's Seat Memory Function
- Dual LED Headlights with Low/High Projection
- and Static Cornering

- Front Seats Heated
- N Line Branded Heated Leather Wrapped Steering Wheel
- N Line Faux Leather and Suede Seats



SE NaV offers the following key features over SE:

- 8" Touchscreen Satellite Navigation including Traffic Messaging Channel, MapCare and LIVE Services
- Phone Connection Android Auto[™]/Apply CarPlay[™]
- Wireless Phone Charging Pad

28



Premium offers the following key features over SE Nav:

- 4.2" Driver's Supervision Instrument Cluster with LCD Display • 17" Alloy Wheels
- Air Conditioning Climate Control (Dual Zone)
- Automatic De-fog System for Front Windscreen
- Automatic Windscreen Wipers with Rain Sensor
- Blind Spot Detection System (BSD)
- Door Mirrors Automatic Power Folding
- Door Mirrors Puddle Lights
- Driver's Seat Adjustment Electric

- Front Seats Heated
- Headlights LED
- Parking Brake Electric with Auto Hold Function
- Parking Sensors Front and Rear
- Privacy Glass Rear Windows and Tailgate
- Rear Cross Traffic Alert (RCTA)
- Rear Lights LED
- Seat Trim Cloth and Artificial Leather
- Smart Key Keyless Entry with Engine Start/Stop Button



Premium SE offers the following key features over Premium:

- Heated Steering Wheel
- Seat Trim Leather (Seat Facings only)

Sunroof – Panoramic Glass Electric Tilt and Slide







N Branded Cloth Seats available on i30 N Line.

30

Black Trim Available on i30 Hatchback.

Two-tone Black/Grey Trim Available on i30 Hatchback.


Black Faux Leather and Suede Trim Available on i30 N Line +.

Exterior colours





Polar White – Solid








White Sand – Metallic







'Available from February 2019.



32



Stellar Blue – Metallic



i30	S	SE	N Line	N Line +	SE Nav	Premium	Premium SE
ENGINE AND TRANSMISSION							
1.0 T-GDi – 6 Speed Manual Transmission (120PS)	•	•	-	-	•	-	-
1.4 T-GDi – 6 Speed Manual Transmission (140PS)	-		•	•	•	•	•
1.4 T-GDi – 7 Speed DCT Transmission (140PS)	-	-	•	•	•	•	•
1.6 CRDi – 6 Speed Manual Transmission (115PS)	-	•	-	-	•	•	•
1.6 CRDi – 7 Speed DCT Transmission (115PS)	-	-	-	-	•	•	•
EXTERIOR				_			
15" Alloy Wheels	•	-	-	-	-	-	-
16" Alloy Wheels	-	•	-	-	•	-	-
17" Alloy Wheels	-	-	-	-	-	•	•
18" Alloy Wheels	-	-	•	•	-	-	-
Bumpers - Body Coloured	•	•	-	-	•	•	•
Chrome Effect Beltline Moulding	-	-	•	•	-	•	•
Door Mirrors with Integrated Indicators – Black Gloss	-		•	•	-		-
Door Mirrors with Integrated Indicators – Body Coloured	•	•	-	-	•	•	•
Exterior Door Handles - Body Coloured*	•	•	-	-	•	-	-
Exterior Door Handles - Chrome Effect*	-	-	•	•	-	•	•
N Line Badging	-	-	•	•	-	-	-
N Line Exclusive Front and Rear Bumpers	-	-	•	•	-	-	-
Radiator Grille – Black	•	-	-	-	-	-	-
Radiator Grille - Black with Chrome Inserts	-	•	•	•	•	•	٠
Rear Spoiler with Integrated LED Brake Light	•	•	•	•	•	•	•
Shark Fin Antenna	•	•	•	•	•	•	•
Tyres – 18" Michelin	-	-	•	•	-	-	-
Window Surround – Black	•	-	-	-	-	-	-
Window Surround - Chrome Finish ¹	-	•	•	•	•	•	•
INTERIOR STYLING							
Interior Door Handles – Black	•		-	-	-	-	-
Interior Door Handles – Chrome Effect	-	•	•	•	•	•	•
Interior Front Map Reading Light and Sunglasses Holder	•	•	•	•	•	•	•
Leather Wrapped Steering Wheel and Gear Knob	-	•	-	-	•	•	•
N Line Branded Gear Stick	-		•	•	-	-	-
N Line Branded Heated Leather Wrapped Steering Wheel	-	-	-	•	-	-	-
N Line Branded Leather Wrapped Steering Wheel	-	-	•	-	-	-	-
SEATING							
Driver's Seat Electric Adjustments	-	-	-	-	-	•	•
Driver's Seat Height Adjustment – Electric	-	-	-	-	-	•	•
Driver's Seat Height Adjustment – Manual	•	•	•	•	•	-	-
Driver's Seat Lumbar Support – Electric	-	•	•	•	•	•	•
	•	•	•	•	•	-	
Driver's Seat Manual Adjustments	•		•		•		-
Driver's Seat Memory Function	-	-	-	•	-	-	-
Front Passenger's Seat Height Adjustment – Manual	-	•	•	•	•	•	•

Lou S C Nume State NUM Permitting P	·20		:	:		65 Mar.	: Dan and issues	:
Support - Bachine -	i30	S	SE	N Line	N Line +	SE Nav	Premium	Premium SE
Front Seats - Heated - - • • • Head Restraints - Vertical and Horizontal Agustment (Front) • <t< td=""><td></td><td>-</td><td>-</td><td>-</td><td>•</td><td>-</td><td>-</td><td>-</td></t<>		-	-	-	•	-	-	-
Head Restraints - Vertical and Horizontal Agustment (From) N Line Cith Seats Par Seats - Split Folding (60/40) Seat Tim - Cich and Artificial Leather 	Front Passenger's Seat Manual Adjustments	•	•	•	•	•	•	٠
Adjustment (Front) •	Front Seats - Heated	-	-	-	•	-	•	•
N Line Faux Leather and Suede Seats		•	•	•	•	•	•	•
Rear Seats - Spill Folding (60/40) •	N Line Cloth Seats	-	-	•	-	-	-	-
Seat Trim - Cloth and Artificial Leather - <td>N Line Faux Leather and Suede Seats</td> <td>-</td> <td>-</td> <td>-</td> <td>•</td> <td>-</td> <td>-</td> <td>-</td>	N Line Faux Leather and Suede Seats	-	-	-	•	-	-	-
Seet Tim - Cloth •	Rear Seats – Split Folding (60/40)	•	•	•	•	•	•	•
Seat Tim - Leather (Seat Facings only) - - - - - - - - +	Seat Trim – Cloth and Artificial Leather	-	-	-	-	-	•	-
VENTILATION AND VISIBILITY Adjustable Intermittent Front Windscreen Air Conditioning - Climate Control (Dual Zone) Air Conditioning - Manual Automatic De-fog System for Front Mindscreen Automatic Dimming Rear View Mirror - Automatic Dimming Rear View Mirror - Automatic Dimming Rear View Mirror - Automatic Headlight Follow-Me-Home Function Function Automatic Headlight Follow-Me-Home Function Comering Lights - Static Daytime Running Lights - Static Door Miror Puddle Lights Comering Lights - Static Door Miror Puddle Lights - - Forg Lights - Front and Rear - - Forg Lights - Front and Rear - - Forg Lights - Front Applement - - Headlights - Halogen - - - - Headlights - Halogen - - - Headlights - Haloge	Seat Trim – Cloth	•	•	-	-	•	-	-
Adjustable Intermittent Front Windscreen • <td>Seat Trim – Leather (Seat Facings only)</td> <td>-</td> <td>-</td> <td>-</td> <td>-</td> <td>-</td> <td>-</td> <td>•</td>	Seat Trim – Leather (Seat Facings only)	-	-	-	-	-	-	•
Wipers with Aero Wiper Blade • <td< td=""><td>VENTILATION AND VISIBILITY</td><td></td><td></td><td></td><td></td><td></td><td></td><td></td></td<>	VENTILATION AND VISIBILITY							
Iterations<		•	•	•	-	•	•	•
Automatic De-fog System for Front .		-	-	-	•	-	•	•
WindscreenII <thi< th="">I<</thi<>	Air Conditioning – Manual	•	•	•	-	•	-	-
Automatic Headlight Follow-Me-Home Function •		-	-	-	-	-	•	•
Function Image: Content of the set of the	Automatic Dimming Rear View Mirror	-	•	•	•	•	•	•
Automatic Windscreen Wipers with Rain Sensor .		•	•	•	•	•	•	•
SensorII <td>Automatic Headlights with Dusk Sensor</td> <td>•</td> <td>•</td> <td>•</td> <td>•</td> <td>•</td> <td>•</td> <td>•</td>	Automatic Headlights with Dusk Sensor	•	•	•	•	•	•	•
Daytime Running Lights - LED • <td< td=""><td></td><td>-</td><td>-</td><td>-</td><td>•</td><td>-</td><td>•</td><td>•</td></td<>		-	-	-	•	-	•	•
Daytime Running Lights - LED • <td< td=""><td>Cornering Lights - Static</td><td>•</td><td>•</td><td>•</td><td>•</td><td>•</td><td>•</td><td>•</td></td<>	Cornering Lights - Static	•	•	•	•	•	•	•
Door Mirror Puddle Lights - - • • • Dual LED Headlamps with Low/High Projection and Static Cornering - - • • Fog Lights – Front and Rear - - • • • Halogen Projector Headlights with Static Front Cornering Function • - - • • Headlights – Halogen • - - • • - - Headlights – Halogen • - - • • - - Headlights – Halogen • • - - • • - - Headlights – Smart High Beam •		•	•	•	•	•	•	•
Projection and Static CorneringIIIIIIFog Lights - Front and RearHalogen Projector Headlights with Static Front Cornering Function <t< td=""><td></td><td>-</td><td>-</td><td>•</td><td>•</td><td>-</td><td>•</td><td>•</td></t<>		-	-	•	•	-	•	•
Fog Lights - Front and Rear - - - • • Halogen Projector Headlights with Static Front Cornering Function • - - - - Headlights - Halogen • - - - - - - Headlights - LED - <t< td=""><td></td><td>-</td><td>-</td><td>-</td><td>•</td><td>-</td><td>-</td><td>-</td></t<>		-	-	-	•	-	-	-
Static Front Cornering Function •		-	•	-	-	•	•	•
Headlights - Halogen • - - - Headlights - LED - - - • • Headlights - Manual Beam Levelling • • • • • Headlights - Smart High Beam • • • • • • Headlights - Smart High Beam • • • • • • • Indicator Lights - Door Mirror •<		•	•	-	-	•	-	-
Headlights - LED -		•	•	•		•	-	-
Headlights - Smart High Beam • <td< td=""><td></td><td>-</td><td>-</td><td>-</td><td>-</td><td>-</td><td>•</td><td>•</td></td<>		-	-	-	-	-	•	•
Headlights - Smart High Beam • <td< td=""><td>-</td><td>•</td><td>•</td><td>•</td><td>•</td><td>•</td><td>-</td><td>-</td></td<>	-	•	•	•	•	•	-	-
Indicator Lights - Door Mirror • <		•	•	•	•	•	•	•
Compartment Image: Compartment Image: Compartment Privacy Glass - Rear Windows and Tailgate Image: Compartment Image: Compartment Rear Air Vents - Centre Console Image: Compartment Image: Compartment Image: Compartment Rear Lights - LED Image: Compartment		•	•	•	•	•	•	•
Rear Air Vents - Centre Console - - - - •		•	•	•	•	•	•	•
Rear Lights - LED - - •	Privacy Glass - Rear Windows and Tailgate	-	-	-	-	-	•	•
Rear Windscreen Wiper - 1 Speed Non Intermittent Solar Glass with Windscreen Shade Band Solar Glass with Windscreen Shade Band Surroof - Panoramic Glass Electric Tilt and Slide Tinted Glass with Windscreen Shade Band CONVENIENCE 12V Power Outlets in Front Console and Lugage Compartment Arm Rest - Front Sliding with Storage		-	-	-	-	-	•	•
1 Speed Non Intermittent Image: Constraint of the second seco	Rear Lights - LED	-	-	•	•	-	•	•
Sunroof – Panoramic Glass Electric Tilt and Slide Tinted Glass with Windscreen Shade Band CONVENIENCE 12V Power Outlets in Front Console and Luggage Compartment Arm Rest – Front Sliding with Storage		•	•	•	•	•	•	•
and Slide Image: Constant of the state o	Solar Glass with Windscreen Shade Band	-	-	-	-	-	•	•
CONVENIENCE 12V Power Outlets in Front Console and Luggage Compartment Arm Rest - Front Sliding with Storage		-	-	-	-	-	-	•
12V Power Outlets in Front Console and Luggage Compartment	Tinted Glass with Windscreen Shade Band	•	•	•	•	•	-	-
12V Power Outlets in Front Console and Luggage Compartment	CONVENIENCE							
Arm Rest - Front Sliding with Storage		•	•	•	•	•	•	•
	Arm Rest – Front Sliding with Storage	-	-	-		-	•	•

i30	S	SE	N Line	N Line +	SE Nav	Premium	Premium SE	i30	S	SE	N Line	N Line +	SE Nav	Premium	Premium SE		
Arm Rest – Front with Storage	-	•	•	•	•		-	Steering Wheel Audio, Phone and Cruise	•	•		•	•	•			
Arm Rest – Rear with Cup Holders	-	•	•	•	•	•	•	Controls									
Centre Console Storage	•	•	•	•	•	-	-	Trip Computer	•	•	•	•	•	•	•		
Centre Console Storage with Cover	-	-	-	-	-	•	•	USB – Centre Console	•	•	•	•	•	•	•		
Cruise Control with Speed Limiter	•	•	•	•	•	•	•	Wireless Phone Charging Pad	-	-	-	-	•	•	•		
Cup Holders – Front	•	•	•	•	•	•	•	SAFETY AND SECURITY			_						
Door Mirrors – Automatic Power Folding	-	-	-	-	-	•	•	Active Head Restraints	•	•	•	•	•	•	•		
Door Mirrors – Electric Adjustment and Heated	•	•	•	•	•	•	•	Airbag – Front Passenger Deactivation Switch Airbag – Rollover Sensor (Curtain)	•	•	•	•	•	•	•		
Door Mirrors - Electric Folding	-	•	•	•	•	-	-	Airbags – Front, Front Side and Curtain	-	•	-	•		•	•		
Door Pockets – Front and Rear	•	•	•	•	•	•	•	Airbags	•	•	•	•	•	•	•		
Electric Windows – Front and Rear	•		-	•		-	-	Alarm and Immobiliser	•	•	•	•	•	•	•		
	•	-	-	-	-		-	Anti-lock Brake System (ABS)	•	•	•	•	•	•	•		
Electric Windows – Front and Rear with Anti-trap Mechanism and One Touch	-					•		Autonomous Emergency Braking (AEB)	•	•	•	•	•	•	•		
Control (Driver Window)								Blind Spot Detection System (BSD)	-	-	-	-	-	•	•		
Glove Compartment	•	•	•	•	•	•	•	Central Locking – Remote Control	•	•	•	•	•	•	•		
Heated Steering Wheel	-	-	-	-	-	-	•	Childproof Rear Door Locks	•	•	•	•	•	•	•		
Ignition Socket Illumination	•	•	•	•	•	-	-	Deadlocks	•	•	•	•	•	•	•		
Parking Brake – Electric with Auto Hold								Driver Attention Alert (DAA)	•	•	•	•	•	•	•		
Function	-	-	-	-	-	•	•	Electronic Stability Control (ESC)	•	•	•	•	•	•	•		
Parking Brake – Manual	•	•	•	•	•	-	-	Emergency Stop Signal (ESS)	•	•	•	•	•	•	•		
Parking Sensors – Front and Rear	-	-	-	-	-	•	•	Hill-start Assist Control (HAC)	•	•	•	•	•	•	•		
Parking Sensors – Rear	-	•	•	•	•	-	-	ISOfix Child Seat Anchorage Points -									
Parking System – Around View Monitor	-	-	-	-	-	-	-	Rear (Outer Seats only)	•	•	•	•	•	•	•		
Parking System – Rear Camera and Guidance System	-	•	•	•	•	•	•	Lane Departure Warning (LDW) System with Lane Keep Assist (LKA)	•	•	•	•	•	•	•		
Ski Through	-	•	•	•	•	•	•	Locking Wheel Nuts	•	•	•	•	•	•	•		
Smart Key – Keyless Entry with Engine								Rear Cross Traffic Alert (RCTA)	-	-	-	-	-	•	•		
Start/Stop Button	-	-	•	•	-	•	•	Seatbelt Reminder – Front	•	•	•	•	•	•	•		
Spare Wheel – Emergency Space Saver (Steel)	-	•	•	•	•	•	•	Speed Sensitive Automatic Door Locking	•	•	•	•	•	•	•		
Sun Visors – With Driver and Passenger Illuminated Vanity Mirrors	•	•	•	•	•	•	•	Tyre Pressure Monitoring System (TPMS)	•	•	•	•	•	•	•		
Sunglasses Holder	•	•	•	•	•	•	•	CUSTOMER OPTIONS									
Tyre Repair Kit	•		-		-	-	-	8" Touchscreen Satellite Navigation									
Variable Height Boot Floor	•	•	•	•	•	•	•	including Traffic Messaging Channel, MapCare and LIVE Services**	-	-	-	0	-	-	-		
Windscreen Washer Fluid Sensor	•	•	•	•	•		•	Metallic/Pearl Paint	0	0	0	0	0	0	0		
and Warning Indicator	-							WARRANTY									
TECHNOLOGY AND ENTERTAINMENT		_	_	_	_	_		12 Years' Anti-Perforation Warranty	•	•	•	•	•	•	•		
4.2" Driver's Supervision Instrument Cluster with LCD Display	-	-	-	-	-	•	•	Five Annual Vehicle Health Checks	•	•	•	•	•	•	•		
8" Touchscreen Display Audio with Smart Device Integration and DAB	-	•	•	•	-	-	-	Five Year Unlimited Mileage Warranty Hyundai Roadside Assistance	•	•	•	•	•	•	•		
8" Touchscreen Satellite Navigation including Traffic Messaging Channel, MapCare and LIVE Services'	-	-	-	-	•	•	•										
Bluetooth® Connectivity:	•	-	-	-	-		-										
Bluetooth® Connectivity with Voice Recognition	-	•	•	•	•	•	•	Standard Optional at extra cost									
Digital Clock	•	•	•	•	•	•	•	 i30 N Line, N Line + and i30 Hatch SE upwards to offer be 	dy coloured d	oor handles onl	y from April 201	9.					
Phone Connection – Android Auto*	-	-	•	•	•	•	•	† From March 2019 i30 N Line and N Line + offers Black Bel	tline (Window								
Phone Connection – Apple CarPlay"	-		•	•	•	•	•	Please contact your dealer for the latest list of compatibl t+ LIVE Contact includes a Zupper subscription. A compatible		and the state of the				i!. !			
Radio – Digital DAB	•	•	•	•	•	•	•	** LIVE Services includes a 7 year subscription. A compatible every year until your car's 10 th anniversary. Please contact			required to acti	vate services. H	yundar's MapC	are includes a m	ap update		
Radio – Stereo, RDS with MP3 Compatibility	•	•	•	•	•	•	•	†† 5 Year Unlimited Mileage Warranty terms and exclusions	apply. Please	see hyundai.co							
Speakers – 2 Tweeters, 2 Front, 2 Rear	•	•	•	•	•	•	•	The Bluetooth [®] word mark and logos are registered trade license. Other trademarks and trade names are those of t									
		-		-				license. Other trademarks and trade names are those of their respective owners. Apple CarPlay ^w is a trademark of Apple Inc. Android ^w is a trademark of Google Inc. Compatible Smartphone required.									

34

BasisImage: Stand Stan	i30	1.0 T-GDi 120PS 6 Speed Manual 2WD	1.4 T-GDi 140PS 6 Speed Manual 2WD	1.4 T-GDi 140PS 7 Speed DCT 2WD	1.6 CRDi 115PS 6 Speed Manual 2WD	1.6 CRDi 115PS 7 Speed DCT 2WD	
AccimationAccimationDistrict OverBiolecti OverAccimationaP2P696969696bitematin (c)981,1531,1531,5847,958anardshagerof7,05,047,05,047,05,057,958apacian Ada7,05,047,05,007,05,007,05,00apacian Ada7,00,001,001,001,001,00apacian Ada7,00,001,001,001,001,00apacian Ada242,792,500m242,792,5100m1,001,001,00apacian Ada9,001,001,001,001,001,00apacian Ada9,001,001,001,001,001,00apacian Ada9,001,001,001,001,001,00apacian Ada9,001,001,001,001,001,00apacian Ada9,001,001,001,001,001,00apacian Ada9,001,001,001,001,001,00apacian Ada5,005,005,005,001,001,00apacian Ada5,005,005,005,001,001,00apacian Ada5,005,005,005,001,001,00apacian Ada5,005,005,005,001,001,00apacian Ada5,005,005,005,005,001,00apacian Ada5,005,005,005,00<	ENGINE						
<table-container>n1016161616ianamon(ic)9841.531.331.548.01.548.0ianamon(ic)90.07.058.07.058.07.058.0ionoson kilo90.000.001.0001.000ionoson kilo1.000.01.000.01.000.01.000.0ionoson kilo1.000.01.000.01.000.01.000.0<!--</td--><td>Euro Status</td><td></td><td></td><td>EURO 6d Temp</td><td></td><td></td></table-container>	Euro Status			EURO 6d Temp			
anometein anametein1081,5331,5331,6861,0861,086and Stoke (m)71,084,0071,094,00 <td>Туре</td> <td>3 Cylinder DOHC</td> <td>DOHC D-CVVT</td> <td>DOHC D-CVVT</td> <td>4 Cylinder DOHC</td> <td>4 Cylinder DOHC</td>	Туре	3 Cylinder DOHC	DOHC D-CVVT	DOHC D-CVVT	4 Cylinder DOHC	4 Cylinder DOHC	
and show (mp)10.044.010.048.010.048.010.048.010.02 <td>Valve</td> <td>12</td> <td>16</td> <td>16</td> <td>16</td> <td>16</td>	Valve	12	16	16	16	16	
<table-container>marginal Raise10.010.010.010.010.010.040000 (0.000 µm140000 (0.000 µm140000 (0.000 µm14585 0.000 µm14585 0.000 µmare Mink (0.000)10.0202/05.5 (0.50-2.500 µm202/05.5 (0.50-2.500 µm202/05.5 (0.50-2.500 µmare Mink (0.000)10.18.00.210.010.0are Mink (0.000)10.00.0210.010.010.0are Mink (0.000)10.00.0210.010.010.0are Mink (0.000)10.00.0210.010.010.0are Mink (0.000)10.010.010.010.010.0are Mink (0.000)10.010.010.010.010.0are Mink (0.000)10.010.010.010.010.0are Mink (0.000)10.010.010.010.010.0are Mink (0.000)10.000010.000010.000010.0000are Mink (0.000)10.000010.000010.000010.0000are Mink (0.0000)10.000010.000010.000010.0000are Mink (0.0000)10.000010.000010.000010.0000are Mink (0.0000)10.000010.000010.000010.0000are Mink (0.0000)10.000010.000010.000010.0000are Mink (0.0000)10.000010.000010.000010.0000are Mink (0.0000)10.000010.000010.000010.0000are Mink (0.0000)10.000010.000010.0000<!--</td--><td>Displacement (cc)</td><td>998</td><td>1,353</td><td>1,353</td><td>1,598</td><td>1,598</td></table-container>	Displacement (cc)	998	1,353	1,353	1,598	1,598	
New (WPS)120/83.96,000µm140/03.06,000µm140/83.06,000µm115/85.4,000µm120/85.64,000µmua (Nn/ba (M)24/78.561,500 µm280/206.561,500.2,000µm280/206.561,500.2,000µm200/205.61,500.2,000µm280/205.61,500.2,000µm280/205.61,500.2,000µm200/205.01310310310310200/205.01310310310310200/205.01310310310310200/205.01310310310310200/205.01310310310310200/205.01310310310310200/205.01310310310310200/205.01310310310310200/205.01310310310310200/205.01310310310310200/205.01310310310310200/205.01310310310310200/205.01310310310310200/205.01310310310310200/205.01310310310310200/205.01310310310310200/205.01310310310310200/205310310310310200/205310310310310200/205310310310310200/205310310310310200/205310310310310200/	Bore and Stroke (mm)	71.0 x 84.0	71.6 x 84.0	71.6 x 84.0	77 x 85.8	77 x 85.8	
weighting time indexending- 242/17.6 % 1000 mm202/07.6 % 1000 mm202006 % 1000 mmanyloceandy1118.99.211.011.2Speed (mp)11613022118118Speed (mp)11612Speed (mp)Speed (mp) <td cols<="" td=""><td>Compression Ratio</td><td>10:0</td><td>10:0</td><td>10:0</td><td>16:0</td><td>11:2</td></td>	<td>Compression Ratio</td> <td>10:0</td> <td>10:0</td> <td>10:0</td> <td>16:0</td> <td>11:2</td>	Compression Ratio	10:0	10:0	10:0	16:0	11:2
mappingending appingending1118.99.21.01.12Speedingh1813121818Speeding 1013131818Speeding 10Speeding 10Speedin	Max Power (kW/PS)	120/88.3@6,000rpm	140/103.0@6,000rpm	140/103.0@6,000rpm	115/85@4,000rpm	115/85@4,000rpm	
Specimpin1810171818Bedring in the second sec	Torque (Nm/lbs ft)	-	242/178.5@1,500rpm	242/178.5@1,500rpm	280/206.5@1,500-2,500rpm	280/206.5@1,500-2,500rpm	
Bester B)-62mph (seconds)	11.1	8.9	9.2	11.0	11.2	
KlachTestNottestNot	Fop Speed (mph)	118	130	127	118	118	
TERNOMotor Drive Power Steering (MDPS)end	SUSPENSION						
en di	Front/Rear			MacPherson Strut/Multi-link			
ing Meel de to	STEERING						
10.6International SystemInternational System	iystem			Motor Driven Power Steering (MDPS)			
AKASE ABAMES BIG INFORMARE DISC Diagonality Submit Frontand Rear Disc Disc Disc Disc MARKEN MARKEN Disc Disc Submit Frontand Rear Disc Disc Disc Disc MARKEN Submit Frontand Rear Disc Disc Disc Disc Disc Disc Submit Frontand Rear Disc Disc Disc Submit Frontand Rear Disc Disc Disc Disc Disc Submit Frontand Rear Disc Disc Disc Disc Submit Frontand Rear Disc Disc Disc Submit Frontand Rear Disc Dis Sub	Steering Wheel Lock to Lock Turns			2.57			
Best Hirona Rear Disc Use Itera Dis Itera Dis Itera Itera Itera allenghm Itera Itera Itera allenghm Itera Itera Itera Itera allenghm Itera Itera Itera Itera Itera allenghm (skulding Door Mirros) Itera Iter	urning Circle (metres)			10.6			
International problem in the series of t	BRAKES						
MERSIONS All Length (mm) All CALL ASAG (NLine) FILE STATUS	iystem		A	BS with Front and Rear Discs Diagonally Sp	lit		
Inderstand Instant Section (Instant Sectin (Instant Section (Instant Sectin (Instant Section (I	Front/Rear			Disc			
Intersection Service Servi	DIMENSIONS						
Instrume)verall Length (mm)			4,340/4,345(NLine)			
Jeelbase (mm) Jest treates and CAPACITIES test (mm) 1,194-1,342 1,204-1,352 1,240-1,388 1,263-1,411 1,293-1,441 1,293-1,411 1,293-1,411 <td< td=""><td>Overall Width (mm) (Excluding Door Mirrors)</td><td></td><td></td><td>1,795</td><td></td><td></td></td<>	Overall Width (mm) (Excluding Door Mirrors)			1,795			
PEGEHTS AND CAPACITIES by Weight (kg)' 1,194-1,342 1,204-1,352 1,240-1,388 1,263-1,411 1,293-1,441 load (kg)' 458-606 468-616 462-610 449-597 459-607 x Tow Weight (kg)- Braked/Unbraked 1,200/600 1,400/600 1,500/650 1,500/650 ss Vehice Weight (kg)' 1,800 1,820 1,850 1,860 1,900 ss Train Weight (kg) 3,000 3,220 3,250 3,360 3,400	Overall Width (mm) (Including Door Mirrors)			2,039			
bwight (kg)' 1,194 - 1,342 1,204 - 1,352 1,240 - 1,388 1,263 - 1,411 1,293 - 1,441 load (kg)' 458 - 606 468 - 616 462 - 610 449 - 597 459 - 607 kT ow Weight (kg) - Braked/Unbraked 1,200/600 1,400/600 1,500/650 1,500/650 ss Vehicle Weight (kg)' 1,800 1,820 1,850 1,860 1,900 ss Train Weight (kg) 3,000 3,220 3,250 3,360 3,400	Vheelbase (mm)			2,650			
Address Adds	WEIGHTS AND CAPACITIES						
ATOW Weight (kg) - Braked / Unbraked 1,200/600 1,400/600 1,500/650 1,500/650 ss Vehicle Weight (kg)' 1,800 1,820 1,850 1,860 1,900 ss Train Weight (kg) 3,000 3,220 3,250 3,360 3,400	Kerb Weight (kg)*	1,194 - 1,342	1,204 - 1,352	1,240 - 1,388	1,263 - 1,411	1,293 - 1,441	
Style Style <th< td=""><td>Payload (kg)†</td><td>458 - 606</td><td>468 - 616</td><td>462 - 610</td><td>449 - 597</td><td>459 - 607</td></th<>	Payload (kg)†	458 - 606	468 - 616	462 - 610	449 - 597	459 - 607	
ss Train Weight (kg) 3,000 3,220 3,250 3,360 3,360 3,400	Nax Tow Weight (kg) - Braked/Unbraked	1,200/600	1,400/600	1,400/600	1,500/650	1,500/650	
eweight (kg) 80	Gross Vehicle Weight (kg) [‡]	1,800	1,820	1,850	1,860	1,900	
	Gross Train Weight (kg)	3,000	3,220	3,250	3,360	3,400	
Roof Weight (kg) 80	Noseweight (kg)			80			
	Max Roof Weight (kg)			80			

i30
Fuel Tank Capacity (litres)
AdBlue®/DEF (Urea Solution) Tank Capacity (litres)
s
Front/Rear Tyre
Front/Rear Wheel
Front/Rear Track
Overall Height (mm)
Luggage Capacity VDA (litres) - Seats Up/Seats Down
WLTP-Low Phase MPG (I/100km)**
WLTP-Mid Phase MPG (I/100km)**
WLTP-High Phase MPG (I/100km)**
WLTP-Extra High Phase MPG (I/100km)**
WLTP-Combined MPG (I/100km)**
CO ₂ Emissions (g/km) ⁺⁺
SE
SE Front/Rear Tyre
Front/Rear Tyre
Front/Rear Tyre Front/Rear Wheel
Front/Rear Tyre Front/Rear Wheel Front/Rear Track
Front/Rear Tyre Front/Rear Wheel Front/Rear Track Overall Height (mm)
Front/Rear Tyre Front/Rear Wheel Front/Rear Track Overall Height (mm) Luggage Capacity VDA (litres) - Seats Up/Seats Down
Front/Rear Tyre Front/Rear Wheel Front/Rear Track Overall Height (mm) Luggage Capacity VDA (litres) - Seats Up/Seats Down WLTP-Low Phase MPG (l/100km)"
Front/Rear Tyre Front/Rear Wheel Front/Rear Track Overall Height (mm) Luggage Capacity VDA (litres) - Seats Up/Seats Down WLTP-Low Phase MPG (l/100km)" WLTP-Mid Phase MPG (l/100km)"
Front/Rear Tyre Front/Rear Wheel Front/Rear Track Overall Height (mm) Luggage Capacity VDA (litres) - Seats Up/Seats Down WLTP-Low Phase MPG (l/100km)'' WLTP-Mid Phase MPG (l/100km)'' WLTP-High Phase MPG (l/100km)''
Front/Rear Tyre Front/Rear Tyre Front/Rear Wheel Front/Rear Track Overall Height (mm) Luggage Capacity VDA (litres) - Seats Up/Seats Down WLTP-Low Phase MPG (l/100km)'' WLTP-Mid Phase MPG (l/100km)'' WLTP-High Phase MPG (l/100km)''
Front/Rear Tyre Front/Rear Tyre Front/Rear Wheel Front/Rear Track Overall Height (mm) Luggage Capacity VDA (litres) - Seats Up/Seats Down WLTP-Low Phase MPG (l/100km)" WLTP-Mid Phase MPG (l/100km)" WLTP-High Phase MPG (l/100km)" WLTP-Extra High Phase MPG (l/100km)" WLTP-Combined MPG (l/100km)"

1.0 T-GDi 120PS 6 Speed Manual 2WD

1.4 T-GDi 140PS 6 Speed Manual 2WD

Front/Rear Tyre	205/55 R16	-	-	205/55 R16	-
Front/Rear Wheel	6.5J x 16 (Alloy)	-	-	6.5J x 16 (Alloy)	-
Front/Rear Track	1,565/1,573	-	-	1,565/1,573	-
Overall Height (mm)	1,455	-	-	1,455	-
Luggage Capacity VDA (litres) - Seats Up/Seats Down	395/1,301	-	-	395/1,301	-
WLTP-Low Phase MPG (I/100km)**	37.2 (7.6)	-	-	49.6 (5.7)	-
WLTP-Mid Phase MPG (I/100km)**	48.7 (5.8)	-	-	64.2 (4.4)	-
WLTP-High Phase MPG (I/100km)**	54.3 (5.2)	-	-	68.9 (4.1)	-
WLTP-Extra High Phase MPG (l/100km)**	42.2 (6.7)	-	-	55.4 (5.1)	-
WLTP-Combined MPG (I/100km)**	45.6 (6.2)	-	-	58.9 (4.8)	-
CO ₂ Emissions (g/km) ⁺⁺	126	-	-	110t	-
SE NAV					
Front/Rear Tyre			205/55 R16		
Front/Rear Wheel			6.5J x 16 (Alloy)		
Front/Rear Track			1,565/1,573		
Overall Height (mm)			1,455		
Luggage Capacity VDA (litres) – Seats Up/Seats Down			395/1,301		
WLTP-Low Phase MPG (I/100km)**	37.2 (7.6)	36.2 (7.8)	36.2 (7.8)	49.6 (5.7)	49.6 (5.7)
	57.2 (7.0)	50.2 (7.0)	50.2 (7.0)	-5.0(3.7)	-5.0(3.7)

36

		50		
		-		
195/65 R15	-	-	-	-
6.0J x 15 (Alloy)	-	-	-	-
1,573/1,581	-	-	-	
1,455	-	-	-	
395/1,301	-	-	-	
38.2 (7.4)	-	-	-	
52.3 (5.4)	-	-	-	
57.6 (4.9)	-	-	-	-
45.6 (6.2)	-	-	-	
48.7 (5.8)	-	-	-	-
123	-	-	-	-

1.4 T-GDi 140PS 7 Speed DCT 2WD

1.6 CRDi 115PS 6 Speed Manual 2WD

1.6 CRDi 115PS 7 Speed DCT 2WD

i30	1.0 T-GDi 120PS 6 Speed Manual	1.4 T-GDi 140PS 6 Speed Manual	1.4 T-GDi 140PS 7 Speed DCT	1.6 CRDi 115PS 6 Speed Manual 2WD	1.6 CRDi 115PS 7 Speed DCT 2WD
WLTP-Mid Phase MPG (I/100km)**	48.7(5.8)	47.1 (6.0)	47.9 (5.9)	64.2 (4.4)	64.2(4.4)
WLTP-High Phase MPG (I/100km)**	53.3 (5.3)	52.3 (5.4)	53.3 (5.3)	68.9 (4.1)	68.9 (4.1)
WLTP-Extra High Phase MPG (I/100km)**	42.2 (6.7)	42.8 (6.6)	44.1(6.4)	55.4 (5.1)	54.3 (5.2)
WLTP-Combined MPG (I/100km)**	45.6 (6.2)	44.8 (6.3)	46.3 (6.1)	58.9 (4.8)	60.1(4.7)
CO ₂ Emissions (g/km) ⁺⁺	126	132	126	110	107
N LINE					
Front/Rear Tyre	-	225/40 ZR18	225/40 ZR18	-	
Front/Rear Wheel	-	7.5J x 18 (Alloy)	7.5J x 18 (Alloy)	-	
ront/Rear Track	-	1,555/1,563	1,555/1,563	-	-
Overall Height (mm)	-	1,455	1,455	-	
Luggage Capacity VDA (litres) – Seats Up/Seats Down	-	395/1,301	395/1,301	-	-
WLTP-Low Phase MPG (I/100km)**	-	35.3 (8.0)	36.2(7.8)	-	-
WLTP-Mid Phase MPG (I/100km)**	-	45.6 (6.2)	47.1(6.0)	-	-
WLTP-High Phase MPG (I/100km)**	-	50.4(5.6)	52.3 (5.4)	-	-
WLTP-Extra High Phase MPG (l/100km)**	-	42.2(6.7)	43.5 (6.5)	-	
NLTP-Combined MPG (I/100km)**	-	44.1(6.4)	45.6 (6.2)	-	-
CO ₂ Emissions (g/km) ⁺⁺	-	133	129	-	-
N LINE +					
ront/Rear Tyre	-	225/40 ZR18	225/40 ZR18		-
- ront/Rear Wheel	-	7.5J x 18 (Alloy)	7.5J x 18 (Alloy)	-	-
ront/Rear Track	-	1,555/1,563	1,555/1,563	-	-
Overall Height (mm)	-	1,455	1,455	-	-
uggage Capacity VDA (litres) – Seats Up/Seats Down	-	395/1,301	395/1,301	-	
NLTP-Low Phase MPG (I/100km)**	-	33.6 (8.4)	35.8 (7.9)	-	-
VLTP-Mid Phase MPG (I/100km)**	-	43.5 (6.5)	45.6 (6.2)	-	-
NLTP-High Phase MPG (I/100km)**	-	48.7 (5.8)	51.4 (5.5)	-	-
NLTP-Extra High Phase MPG (I/100km)**	-	40.4(7.0)	42.8 (6.6)	-	-
NLTP-Combined MPG (I/100km)**	-	42.2(6.7)	44.1(6.4)	-	-
CO ₂ Emissions (g/km) ⁺⁺	-	133	129	-	-
PREMIUM					
Front/Rear Tyre	-	225/45 R17	225/45 R17	225/45 R17	225/45 R17
Front/Rear Wheel	-	7.0J x 17 (Alloy)	7.0J x 17 (Alloy)	7.0J x 17 (Alloy)	7.0 J x 17 (Alloy)
Front/Rear Track	-	1,559/1,567	1,559/1,567	1,559/1,567	1,559/1,567

i30	1.0 T-GDi 120PS 6 Speed Manual	1.4 T-GDi 140PS 6 Speed Manual	1.4 T-GDi 140PS 7 Speed DCT	1.6 CRDi 115PS 6 Speed Manual 2WD	1.6 CRDi 115PS 7 Speed DCT 2WD
Overall Height (mm)	-	1,455	1,455	1,455	1,455
Luggage Capacity VDA (litres) – Seats Up/Seats Down	-	395/1,301	395/1,301	395/1,301	395/1,301
WLTP-Low Phase MPG (I/100km)**	-	36.2(7.8)	36.2 (7.8)	49.6 (5.7)	49.6 (5.7)
NLTP-Mid Phase MPG (I/100km)**	-	47.1(6.0)	47.9 (5.9)	64.2 (4.4)	64.2 (4.4)
NLTP-High Phase MPG (I/100km)**	-	52.3 (5.4)	53.3 (5.3)	68.9 (4.1)	70.6 (4.0)
NLTP-Extra High Phase MPG (I/100km)**	-	42.8 (6.6)	44.1(6.4)	55.4 (5.1)	54.3 (5.2)
NLTP-Combined MPG (I/100km)**	-	44.8 (6.3)	46.3 (6.1)	60.1(4.7)	60.1(4.7)
CO ₂ Emissions (g/km) ⁺⁺	-	132	126	110	107
PREMIUM SE					
Front/Rear Tyre	-	225/45 R17	225/45 R17	225/45 R17	225/45 R17
ront/Rear Wheel	-	7.0J x 17 (Alloy)	7.0J x 17 (Alloy)	7.0J x 17 (Alloy)	7.0 J x 17 (Alloy)
Front/Rear Track	-	1,559/1,567	1,559/1,567	1,559/1,567	1,559/1,547
Overall Height (mm)	-	1,455	1,455	1,455	1,455
uggage Capacity VDA (litres) – Seats Up/Seats Down	-	395/1,301	395/1,301	395/1,301	395/1,301
NLTP-Low Phase MPG (I/100km)**	-	36.2(7.8)	35.8 (7.8)	49.6 (5.7)	49.6 (5.7)
VLTP-Mid Phase MPG (I/100km)**	-	47.1 (6.0)	47.9 (5.9)	64.2 (4.4)	64.2 (4.4)
NLTP-High Phase MPG (I/100km)**	-	52.3 (5.4)	53.3 (5.3)	68.9 (4.1)	70.6 (4.0)
WLTP-Extra High Phase MPG (l/100km)**	-	42.8 (6.6)	44.1(6.4)	55.4 (5.1)	54.3 (5.2)
VLTP-Combined MPG (I/100km)**	-	44.8 (6.3)	46.3 (6.1)	60.1(4.7)	60.1(4.7)
CO ₂ Emissions (g/km) ⁺⁺	-	132	126	110	107

- passengers or cargo.
- + Payload is the difference between the Gross Vehicle Weight and the Kerb Weight.
- driving styles and vehicle load.

i30 DIMENSIONS



• Kerb Weight defined as the total weight of a vehicle with standard equipment (the minimum figure and factory fitted optional equipment (the maximum figure) and all necessary operating consumables such as oils, coolant, air conditioning refrigerant and a full tank of fuel, while not loaded with either driver,

+ Gross Vehicle Weight is the maximum allowable weight of the vehicle, fully loaded with passengers and cargo (The Payload) and includes the weight of the vehicle.

** Figures shown are for comparability purposes; only compare fuel consumption and CO, figures with other cars tested to the same technical procedures. These figures may not reflect real life driving results, which will depend upon a number of factors including accessories fitted (post registration), variations in weather,

N LINE DIMENSIONS

tt g/km = grams of emitted substance per kilometre travelled. CO₂ = Carbon Dioxide. There is a new test used for fuel consumption and CO₂ figures. The CO₂ figures shown however, are based on the outgoing test cycle and will be used to calculate vehicle tax on first registration.





1,795 mm (Excluding Door Mirrors) 2,039 mm (Including Door Mirrors)





1,795 mm (Excluding Door Mirrors) 2,039 mm (Including Door Mirrors)





Hyundai Finance

Hyundai Finance provides a range of products to make the purchase of your Hyundai even more accessible. To meet your requirements, our plans are simple but offer you the same quality and flexibility as your new Hyundai. Applying for a finance plan through your local Hyundai dealer is easy and they will support you in choosing the right plan for your needs.

As a customer your satisfaction is at the heart of our business, and whilst you are able to manage your account online, we are only a phone call away should you require any help or assistance. We offer two main products to assist your car purchase:

CONDITIONAL SALE

Conditional Sale is a simple and traditional way to finance your car over a fixed period. You decide to fund the entire purchase price or put down a deposit and as your interest rate is fixed you'll pay the same amount each month. After all repayments have been made you'll own the car

PERSONAL CONTRACT PURCHASE (PCP)

Personal Contract Purchase could make it easier for you to get behind the wheel of your Hyundai, it may also help you to change your car on a more regular basis.

The way it works is simple – you decide what level of deposit to pay. From nil, up to a maximum of 50%. You also decide your repayment period (typically 25, 37 or 49 months) and set your anticipated annual mileage. This will determine your optional final payment.

You will then make fixed monthly repayments based on the outstanding balance and interest, less your optional final payment, and at the end of your monthly repayment period you will have three choices: return, retain or renew.

RETURN: you can hand the car back to us with nothing further to pay (subject to fair wear and tear, and/or excess mileage charges may apply).

RETAIN: you can pay the optional final payment and the car is yours.

RENEW: you can part exchange the car, using any equity over and above the optional final payment as deposit on your next car (equity is anticipated, but this cannot be guaranteed).

T&Cs apply. Subject to status. Applicants must be 18 or over. Guarantee/Indemnity may be required. Hvundai Finance, RH1 1SR



At Hyundai we continually invest in the latest manufacturing technology designed to give you years of enjoyable motoring. Our trust in our products is backed up by our comprehensive aftercare package to ensure you have the best possible experience as a Hyundai owner.

approved by us.

40

5 Year Unlimited Mileage Warranty

Only Hyundai-trained technicians will carry out any warranty work, and we'll also check for any software updates to keep your car running smoothly. You can be sure that we'll only use Hyundai Genuine Parts - tested and

5 YEAR UNLIMITED MILEAGE WARRANTY

Peace of mind comes as standard with our manufacturer-backed, unlimited mileage, 5 year warranty* which protects your Hyundai against manufacturing defects and is fully transferable to the next owner.

HYUNDAI ROADSIDE ASSISTANCE

24 hour roadside assistance should you ever need it, anywhere in the UK or Channel Islands, with Onward Travel included, to get you home if your car can't be fixed at the roadside[†].

5 ANNUAL VEHICLE HEALTH CHECKS

Free, expert visual inspections by your Hyundai dealer on key areas of your car, to help spot any potential problems early.

ADDITIONAL AFTERCARE

A 12 year anti-perforation warranty against perforation of the bodywork, from the inside of the panel outwards.

^{*} Vehicles used for taxi, daily rental hire and reward or light commercial vehicles are limited to 100,000 miles. Terms and conditions apply. Visit hyundai.co.uk/warranty for further details.

[†] Complimentary Hyundai Roadside Assistance automatically covers your Hyundai for 12 months from the date of first registration and can be re-activated annually upon adhering to the recommended service schedule at an Authorised Hyundai Dealer. Visit hyundai.co.uk/assistance for further details.



Motability Plans

The Motability plan will enable some of you to purchase a Hyundai at a preferential rate. If you receive the Higher Rate Mobility Component of the Disability Living Allowance, you're entitled to access this excellent scheme. In recognition of your requirements, many Hyundai models can be ordered on the 3 year Contract Hire Scheme.

You'll benefit from advantageous features like power steering, heightadjustable driver's seat and automatic gearbox, which all come as standard.

Most of our dealers are Motability Accredited, so just contact them and they'll be happy to help. If you'd like to read about the scheme in more depth, simply visit www.motability.co.uk



For the school runs and the shopping trips. The multi-storeys and the motorways. Holidays, the commute, the appointment you simply can't be late for. This is your driving life.

Hyundai Service Plans are a convenient way to plan ahead, with a bespoke plan, tailored for your individual circumstances. So you're simply free to live your driving life knowing your servicing costs are already covered.

With payment options to suit you and no interest or credit checks. Just the certainty that your Hyundai is always in great hands.

For more information visit hyundai.co.uk/owning, contact your local dealer or call us on 0800 981 981.





Hyundai Click To Buy™ is the smarter, easier way to purchase a new car. Innovation has always been part of our DNA, and now we've streamlined the buying process itself. With a few simple clicks you can trade-in your old car, configure your new Hyundai, arrange finance and pay a deposit – all from your computer, tablet or smartphone device.

For added flexibility you can pay in cash, and the delivery arrangements couldn't be simpler. You can choose to get it delivered at your home at a cost, or collect it in the evening or weekend from your local dealer.

You'll be admiring your Hyundai in double-guick time thanks to the latest example of our new-thinking philosophy.

MyHyundai

more eniovable.

As well as amazing offers that range from incredible getaways to indulgent gifts, you'll also be able to set your own alerts and preferences, while storing all your car's details in one, easily-accessible place.

Hyundai Click To Buy™

MyHyundai is a complimentary and exclusive owners' club with a variety of unique benefits that'll make your ownership experience even



Staying In Touch

We're committed to offering you the very best. That means, as well as delivering impressive cars, we'll also deliver helpful advice and service, every step of the way. Simply contact us on 0800 981 981 or visit our website at www.hyundai.co.uk



Keep up to date with our news on our Facebook page at www.facebook.com/hyundaiuk



See all our latest tweets at www.twitter.com/hyundai uk



View our latest videos at www.youtube.com/user/hyundaimotoruk Specifications shown in this brochure are based upon the latest available information at the time of printing. The colours and finishes reproduced in this brochure are subject to the limitations of the printing process and may vary from the actual colour and paint finish.

In line with our policy of continual product improvement Hyundai Motor UK Ltd reserves the right to make changes at any time, without notice, to prices, colours, material, design, shape, specifications and models, and to discontinue items. For the latest details, please consult your Hyundai dealer.



This brochure is printed on FSC* (Forestry Stewardship Council) certified paper which has been produced at a mill and printed by a printer that has been certified to the ISO 14001 environmental standard using vegetable oil based inks and aqueous based coatings. It can be disposed of by recycling, incineration for recovery or is biodegradable.

Your local Hyundai dealer:



Customer enquiries: 0800 981 981





Hyundai Motor UK Ltd 728 London Road, High Wycombe, Bucks HP11 1HE T: 01494 428600 www.hyundai.co.uk Model on front cover: i30 Hatchback Premium SE in Stellar Blue Metallic Paint. Model on back cover: i30 N Line + in Fiery Red Solid Paint. Not to UK specification. HB0016 01/19